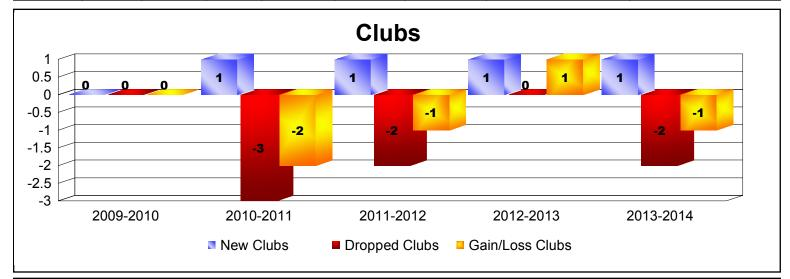
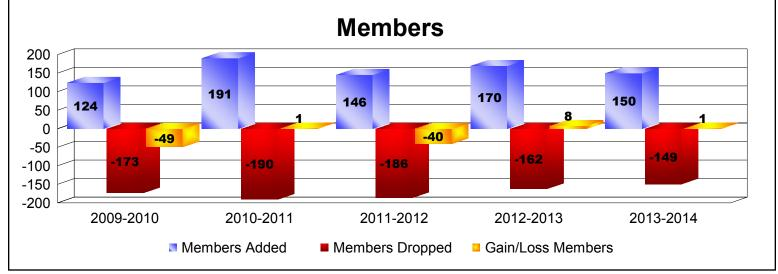
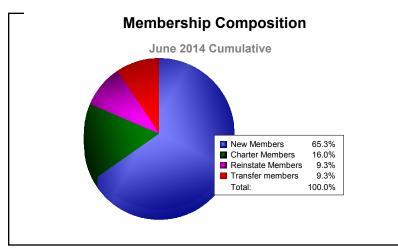
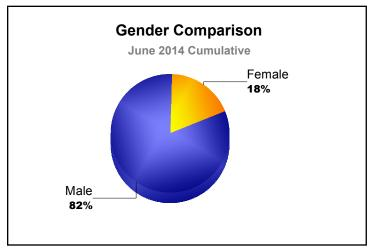
District 103SE As of June 2014 Cumulative

Year	New Clubs	Dropped Clubs	Gain/ Loss Clubs	New Members	Charter Members	Reinstate Members	Transfer Members	Total Member Added	Total Members Dropped	Gain/ Loss Members
2009-2010	0	0	0	97	0	5	22	124	-173	-49
2010-2011	1	-3	-2	114	22	5	50	191	-190	1
2011-2012	1	-2	-1	95	20	10	21	146	-186	-40
2012-2013	1	0	1	123	19	8	20	170	-162	8
2013-2014	1	-2	-1	98	24	14	14	150	-149	1
Average	1	-1	-1	105	17	8	25	156	-172	-16









MBR0065 Page 1 of 1 9/2/2014 12:29:27PM